Standard Products RadHard-by-Design RHD5900 Quad Operational Amplifier

www.aeroflex.com/RHDseries April 8, 2013



passion for performa

FEATURES

 \Box Single power supply operation (3.3V to 5.0V) or dual power supply operation (±1.65 to ±2.5V)

- □ Radiation performance
 - Total dose:
 - ELDRS Immune
 - SEL Immune

>1Mrad(Si); Dose rate = 50 - 300 rads(Si)/s

- >100 MeV-cm²/mg >10¹⁴ neutrons/cm² - Neutron Displacement Damage
- □ Rail-to-Rail input and output range
- □ Short Circuit Tolerant
- □ Full military temperature range
- Designed for aerospace and high reliability space applications
- □ Packaging Hermetic ceramic SOIC
 - 16-pin, .411"L x .293"W x .105"Ht
 - Weight 0.8 grams max

□ Aeroflex Plainview's Radiation Hardness Assurance Plan is DLA Certified to MIL-PRF-38534, Appendix G.

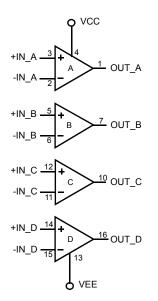
GENERAL DESCRIPTION

Aeroflex's RHD5900 is a radiation hardened, single supply, quad operational amplifier in a 16-pin SOIC package. The RHD5900 design uses specific circuit topology and layout methods to mitigate total ionizing dose effects and single event latchup. These characteristics make the RHD5900 especially suited for the harsh environment encountered in Deep Space missions. It is guaranteed operational from -55°C to +125°C. Available screened in accordance with MIL-PRF-38534 Class K, the RHD5900 is ideal for demanding military and space applications.

ORGANIZATION AND APPLICATION

The RHD5900 amplifiers are capable of rail-to-rail input and outputs. Performance characteristics listed are for general purpose operational 5V CMOS amplifier applications. The amplifiers will drive substantial resistive or capacitive loads and are unity gain stable under normal conditions. Resistive loads in the low kohm range can be handled without gain derating and capacitive loads of several nF can be tolerated. CMOS device drive has a negative temperature coefficient and the devices are therefore inherently tolerant to momentary shorts, although on chip thermal shutdown is not provided. All inputs and outputs are diode protected.

The devices will not latch with SEU events to above 100 MeV-cm²/mg. Total dose degradation is minimal to above 1Mrad(Si). Displacement damage environments to neutron fluence equivalents in the mid 10^{14} neutrons per cm² range are readily tolerated. There is no sensitivity to low-dose rate (ELDRS) effects. SEU effects are application dependent.





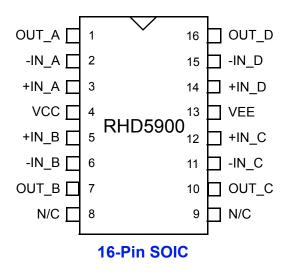


FIGURE 2: PACKAGE PIN-OUT

Notes:

1. Package and lid are electrically isolated from signal pads.

2. It is recommended that N/C or no connect pins (pins 8 and 9) and lid be grounded. This eliminates or minimizes any ESD or static buildup.

ABSOLUTE MAXIMUM RATINGS

Parameter	Range	Units
Case Operating Temperature Range	-55 to +125	°C
Storage Temperature Range	-65 to +150	°C
Junction Temperature	+150	°C
Supply Voltage VCC - VEE	+6.0	V
Input Voltage	Vcc +0.4 VEE -0.4	V
Lead Temperature (soldering, 10 seconds)	300	°C
Thermal Resistance, Junction to Case, Ojc	7	°C/W
ESD Rating (MIL-STD-883, Method 3015, class 2)	2,000 - 3,999	V
Power @25°C	200	mW

NOTICE: Stresses above those listed under "Absolute Maximum Ratings" may cause permanent damage to the device. These are stress rating only; functional operation beyond the "Operation Conditions" is not recommended and extended exposure beyond the "Operation Conditions" may affect device reliability.

RECOMMENDED OPERATING CONDITIONS

Symbol	Parameter	Typical	Units
+Vcc	Power Supply Voltage	3.3 to 5.0	V
Vсм	Input Common Mode Range	VCC to VEE	V

ELECTRICAL PERFORMANCE CHARACTERISTICS

(Tc = -55°C TO +125°C, +Vcc = +5.0V -- UNLESS OTHERWISE SPECIFIED)

Parameter	Symbol	Conditions	Min	Тур	Max	Units
Quiescent Supply Current <u>1</u> /	Iccq	No Load		4.7	5.5	mA
Input Offset Voltage <u>1</u> /	Vos		-3	0.80	3	mV
Input Offset Current 1/	los		-100	10	100	pА
Input Bias Current	15	Tc = +25°C, -55°C <u>1</u> /	-100	10	100	рА
	lв	Tc = +125°C	-1000	100	1000	
Common Mode Rejection Ratio	CMRR		70	90		dB
Power Supply Rejection Ratio	PSRR		70	90		dB
Output Voltage High	Voн	ROUT=3.6K to GND	4.9			V
Output Voltage Low	Vol	ROUT=3.6K to Vcc			0.1	V
Short Circuit	lo(sink)	Vout to Vcc	-30		-75	mA
Output Current <u>2</u> /	IO(SOURCE)	VOUT to VEE	45		55	mA
Slew Rate <u>1</u> /	SR	R∟ = 8K, Gain = 1	2.0	3.3		V/uS
Open Loop Gain <u>1</u> /	Aol	No Load	90	100		dB
Unity Gain Bandwidth <u>1</u> /	UGBW	RL = 10K	4	6.5		MHz
Channel Separation 2/		RL = 2K, f = 1.0KHz	84			dB
Input-Referred Voltage Noise 2/	e _n	F = 5 kHz		15		nV/ _{/Hz}
Phase Margin <u>2</u> /	Φ_{m}	Tc 25 °C, No Load	30			Deg

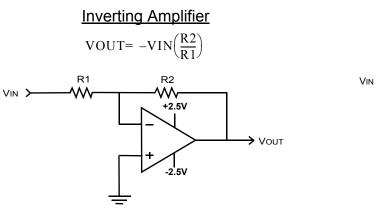
Notes:

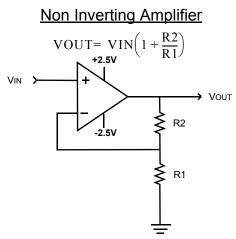
1/ Specification derated to reflect Total Dose exposure to 1 Mrad(Si) @ +25°C.

2/ Not Tested. Shall be guaranteed by design, characterization, or correlation to other test parameters.

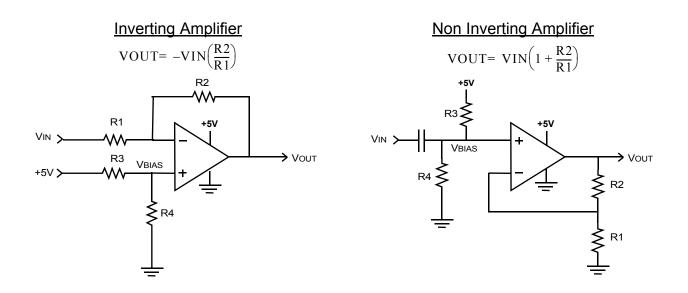
RHD5900 QUAD OPERATIONAL AMPLIFIER APPLICATION NOTES

APPLICATION NOTE 1: DUAL POWER SUPPLY AMPLIFIER



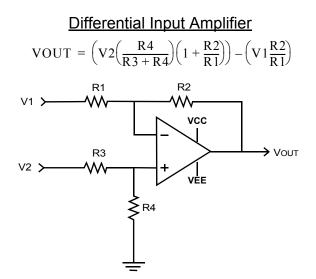


APPLICATION NOTE 2: SINGLE POWER SUPPLY AMPLIFIER



Note: For VOUT DC @ mid range of common mode voltage range, VBIAS = 2.5/(1+R2/R1), VBIAS = +5*R4/(R3+R4)

APPLICATION NOTE 3: DIFFERENTIAL INPUT AMPLIFIER



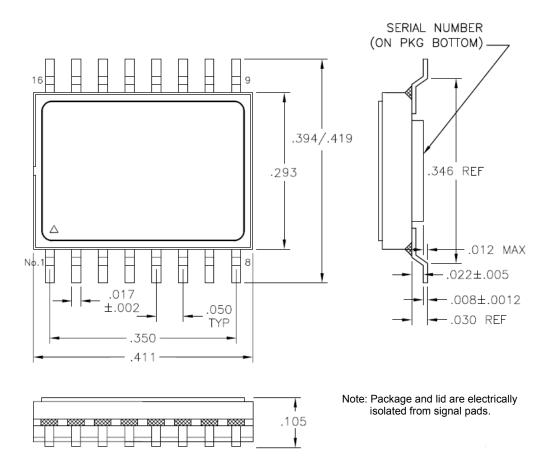


FIGURE 3: PACKAGE OUTLINE

ORDERING INFORMATION

Model	DLA SMD #	Screening	Package
RHD5900-7	-	Commercial Flow, +25°C testing only	16-pin SOIC Package
RHD5900-S	-	Military Temperature, -55°C to +125°C Screened in accordance with the individual Test Methods of MIL-STD-883 for Space Applications	
RHD5900-201-1S	5962-1024101KXC	In accordance with DLA SMD	
RHD5900-201-2S	5962-1024101KXA	In accordance with DEA SIMD	
RHD5900-901-1S	5962H1024101KXC	In accordance with DLA Certified RHA Program Plan to	
RHD5900-901-2S	5962H1024101KXA	RHA Level "H", 1Mrad(Si)	

EXPORT CONTROL:

This product is controlled for export under the International Traffic in Arms Regulations (ITAR). A license from the U.S. Department of State is required prior to the export of this product from the United States.

PLAINVIEW, NEW YORK

SE AND MID-ATLANTIC Tel: 321-951-4164

EXPORT WARNING:

Aeroflex's military and space products are controlled for export under the International Traffic in Arms Regulations (ITAR) and may not be sold or proposed or offered for sale to certain countries. (See ITAR 126.1 for complete information.)

